
Standard Select California







SIMPLE. elegant. SOLUTIONS. from a company you can trust





Eagle is Curb Appeal and Infinite Choices

- · Choose from an extensive collection of profiles, textures and dimensions
- · Vast color offering in standard integral, ranges and multi-color blends
- · Flat tiles offer a crisp, clean appearance for Modern, Colonial, Craftsman, French Provincial and Tudor architecture
- · High profile Barrel tiles are beautiful and timeless, ideal for Mediterranean architecture
- Medium profile tiles complement Modern architectural designs, in addition to large commercial or residential buildings
- · Concrete tile is the ideal alternative to slate, wood, stone coated metal, and asphalt roofing materials
- Tile roofs enhance curb appeal and maintain the value of the structure over time

Eagle is Peace of Mind

- USA Owned. USA Made.
- · Best warranty in the industry
- · Our tile is tested to the highest standards in the industry for fire, high-wind and freeze-thaw protection*
- · Our customer service, sales and technical departments are here for you before, during and after the sale
- · Our products are affordable and environmentally friendly

*Excludes color bonded/slurry tiles.





Flat Profiles

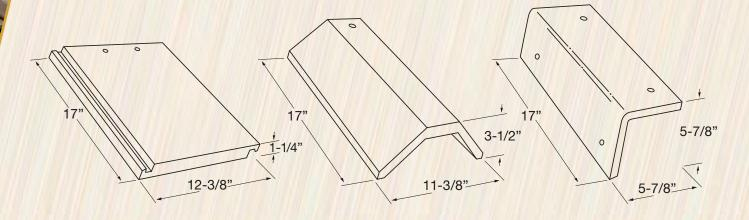
Limitless options without compromise, Eagle's Flat Tile profiles offer graceful beauty, rugged strength and enhanced curb appeal. Available in a vast array of colors from warm earth tones and cool grays to refreshing natural hues ranging from green to eggplant—its crisp appearance complements both traditional and modern architecture. Depending on the look you are after, our Flat Tiles can emulate the texture and style of natural materials such as wood shake, clay and slate – and are a more affordable alternative. See for yourself.

Concrete roof tile never looked so good.

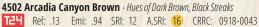


Sometimes, the beauty is in the simplicity of the design. The Bel Air profile is a flat, smooth tile that offers clean lines and versatility to use on a variety of different architectural styles. Plus, it allows you to go heavier on other exterior elements such as pavers, stonework and landscaping, all of which will dramatically complement your Bel Air concrete tile roof.

The choices are endless!









4503 Sierra Madre - *Hues of Charcoal, Black Streaks*Ref: .11 Emi: .92 SRI: 9 A.SRI: 12 CRRC: .0918-0111



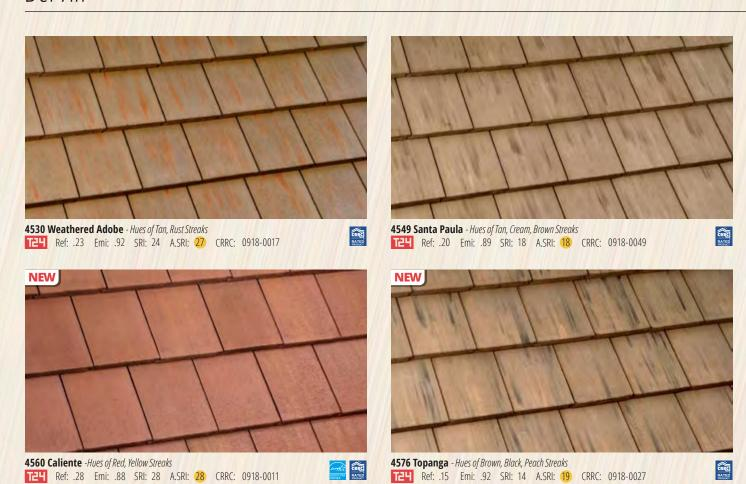
4511 Flintridge Gray - Hues of Natural Gray, Black Streaks


Ref: .21 Emi: .93 SRI: 22 A.SRI: **20** CRRC: 0918-0003

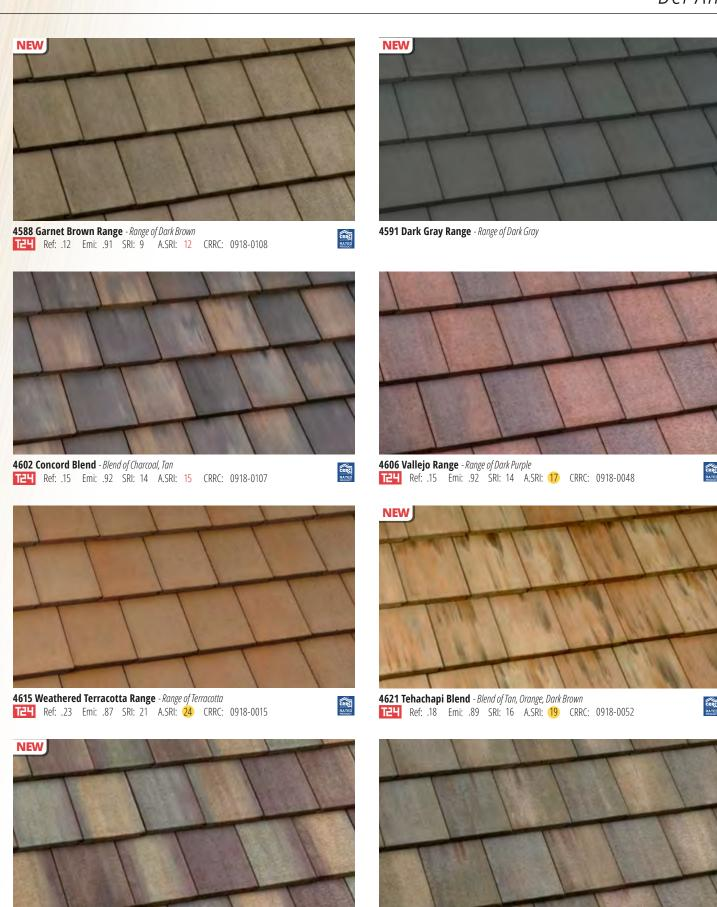


4520 Weathered Terracotta Flashed - Hues of Light Terracotta, Black, Red Streaks Ref: .19 Emi: .93 SRI; 19 A.SRI; 20 CRRC; 0918-0038









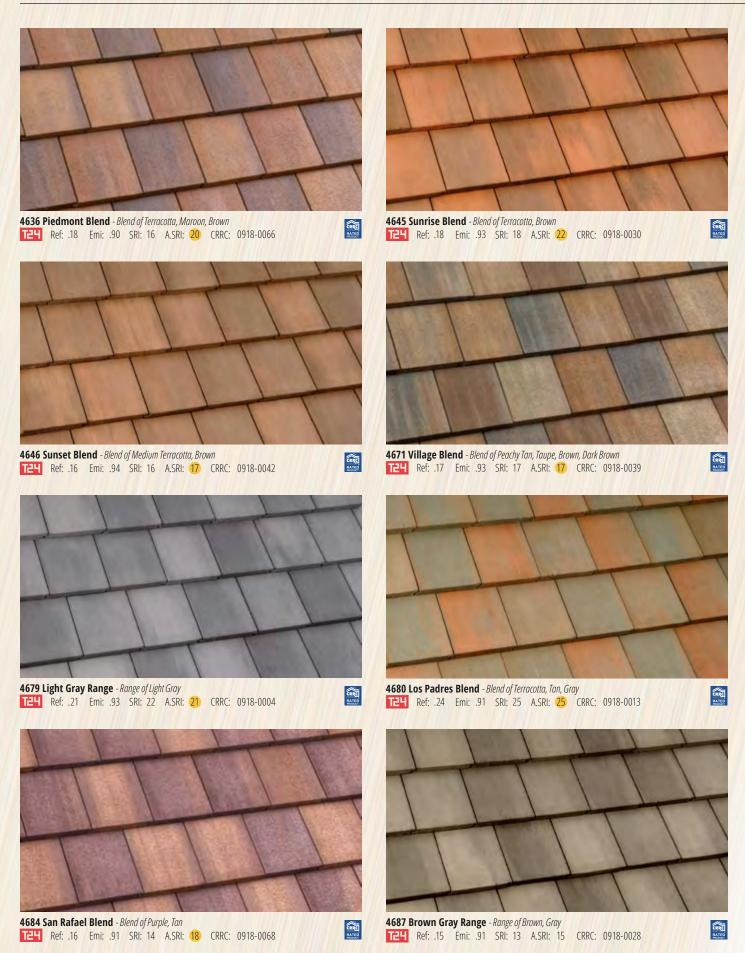
4634 Kings Canyon Blend - Blend of Dark Green, Tan, Red and Black Streaks

Ref: .13 Emi: .94 SRI: 12 A.SRI: 16 CRRC: 0918-0044

4626 Rancho Cordova Blend - Blend of Green, Gold, Purple

 T24
 Ref: .17
 Emi: .93
 SRI: 17
 A.SRI: 18
 CRRC: 0918-0040

10









4690 Pewter Bronze Blend - Blend of Pewter Gray, Gold

T24 Ref: .17 Emi: .91 SRI: .16 A.SRI: .16 CRRC: .0918-0060









4743 Cocoa Range - *Range of Dark Brown*TटЧ Ref: .12 Emi: .91 SRI: 9 A.SRI: 12 CRRC: 0918-0106



4773 Walnut Creek Blend - Blend of Tan, Orange, Dark Brown

T24 Ref: .20 Emi: .94 SRI: 21 A.SRI: .23 CRRC: .0918-0037





4804 Rocklin Blend - Blend of Brown, Light Brown, Mocha

T24 Ref: .18 Emi: .94 SRI: 18 A.SRI: 19 CRRC: 0918-0101

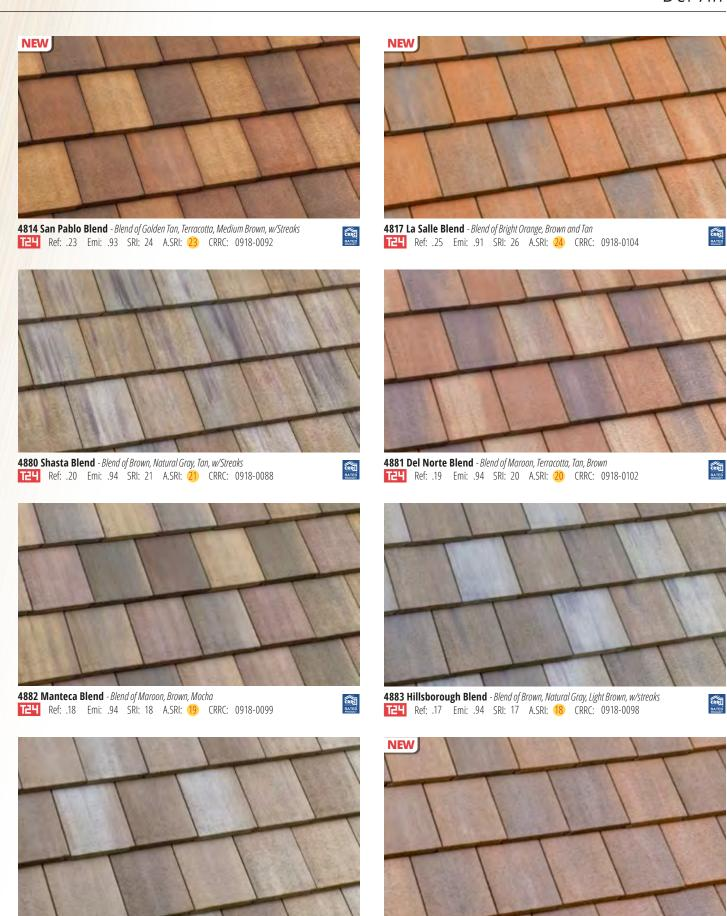




4805 Evergreen - Hues of Moss Green, Brown and Black Streaks Ref: .27 Emi: .93 SRI: 29 A.SRI: 27 CRRC: 0918-0096

LEED† RATED





47646 Desert Clay Blend - Blend of Medium Terracotta, Light Brown

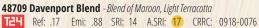
T24 Ref: .16 Emi: .94 SRI: 16 A.SRI: 17 CRRC: 0918-0042

4884 Alameda Range - Range of Brown, Natural Gray

 T24
 Ref: .16
 Emi: .94
 SRI: 16
 A.SRI: 17
 CRRC: 0918-0095









 SCB 8402 Santa Cruz Blend - Blend of Tan, Reddish Brown, Brown

 T24
 Ref: .14
 Emi: .89
 SRI: .11
 A.SRI: .16
 CRC: .0918-0058





 SCB 8802 Nantucket Blend - Blend of Gray, Tan, Brown

 T24
 Ref: .14
 Emi: .88
 SRI: 10
 A.SRI: 15
 CRRC: 0918-0065



 SCB 8805 Seattle Blend - Blend of Green, Taupe, Gray

 T24
 Ref: .15
 Emi: .94
 SRI: 15
 A.SRI: 15
 CRRC: 0918-0036





 SCB 8806 Tucson Blend - Blend of Tan, Terracotta, Mauve

 Ref: .20
 Emi: .88
 SRI: 18
 A.SRI: 19
 CRRC: 0918-0085



SCB 8825 Corona Del Mar Blend - Blend of Dark Brown, Tan, Maroon, Brown Streaks

Ref: .14 Emi: .90 SRI: 11 A.SRI: 16 CRRC: 0918-0074





 SCB 8826 Augusta Blend - Blend of Grayish Brown, Tan, Maroon

 124
 Ref: .19
 Emi: .91
 SRI: .18
 A.SRI: .19
 CRRC: .0918-0105



 SCB 8827 Tacoma Blend - Blend of Brown, Gray, Taupe

 Ref:
 .15
 Emi:
 .92
 SRI:
 14
 A.SRI:
 17
 CRRC:
 0918-0047






 SMB 8816 San Gabriel Blend - Blend of Golden Yellow, Maroon

 124
 Ref: .15
 Emi: .93
 SRI: .14
 A.SRI: .17
 CRRC: .0918-0034





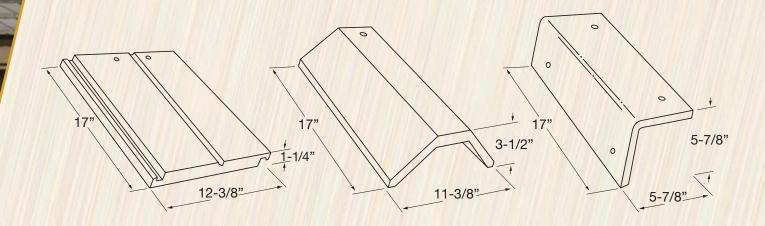




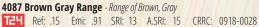


PER 100 SQ FT **88.5** Tiles (3" headlap) **970** Pounds (approx.)

The Double Eagle Bel Air profile has a smooth surface coupled with a split tile appearance that adds the right amount of subtle differentiation and dimension to a classic look. The best part? It's perfect for any residential or commercial project.









 4097 Slate Range - Range of Gray

 124 Ref: .15 Emi: .94 SRI: 15 A.SRI: 16 CRRC: 0918-0046

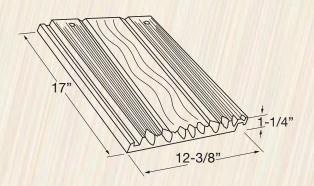


PER 100 SQ FT **88.5** Tiles (3" headlap) **970** Pounds (approx.)

Emulating an upgraded wood shake look, the Golden Eagle profile combines a smooth, flat surface with a partial broom swept texture that immediately grabs your attention. This type of texture allows you to create an

intriguing design that welcomes many different styles from French Provincial to Cozy Cottage and even a Coastal home. This profile is available in deeper shades of charcoal, chocolate, and green which will

definitely make a home more inviting!





1530 Weathered Adobe - *Hues of Tan, Rust Streaks* **124** Ref: .23 Emi: .92 SRI: 24 A.SRI: **27** CRRC: 0918-0017



 1687 Brown Gray Range - Range of Brown, Gray

 T24
 Ref: .15
 Emi: .91
 SRI: 13
 A.SRI: 15
 CRRC: 0918-0028



1634 Kings Canyon Blend - Blend of Dark Green, Tan, Red and Black Streaks
Ref: .13 Emi: .94 SRI: 12 A.SRI: 16 CRRC: 0918-0044



1690 Pewter Bronze Blend - *Blend of Pewter Gray, Gold* **121** Ref: .17 Emi: .91 SRI: 16 A.SRI: 16 CRRC: 0918-0060



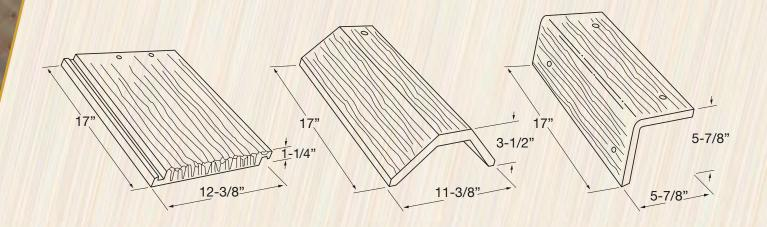
1699 Charcoal Range - *Range of Gray* **1214** Ref: .15 Emi: .94 SRI: .15 A.SRI: .16 CRRC: .0918-0046



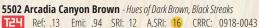


970 Pounds (approx.)

A more durable and affordable alternative to natural wood shake, our Ponderosa tile has beautifully textured shadow lines that graze its surface to deliver a truly rustic wood appearance. If you are seeking remarkable curb appeal, a Ponderosa roof will complement many architectural styles including Prairie, Craftsman and Bungalow, to name a few.









5503 Sierra Madre - Hues of Charcoal, Black Streaks **124** Ref: .11 Emi: .92 SRI: 9 A.SRI: 12 CRRC: 0918-0111





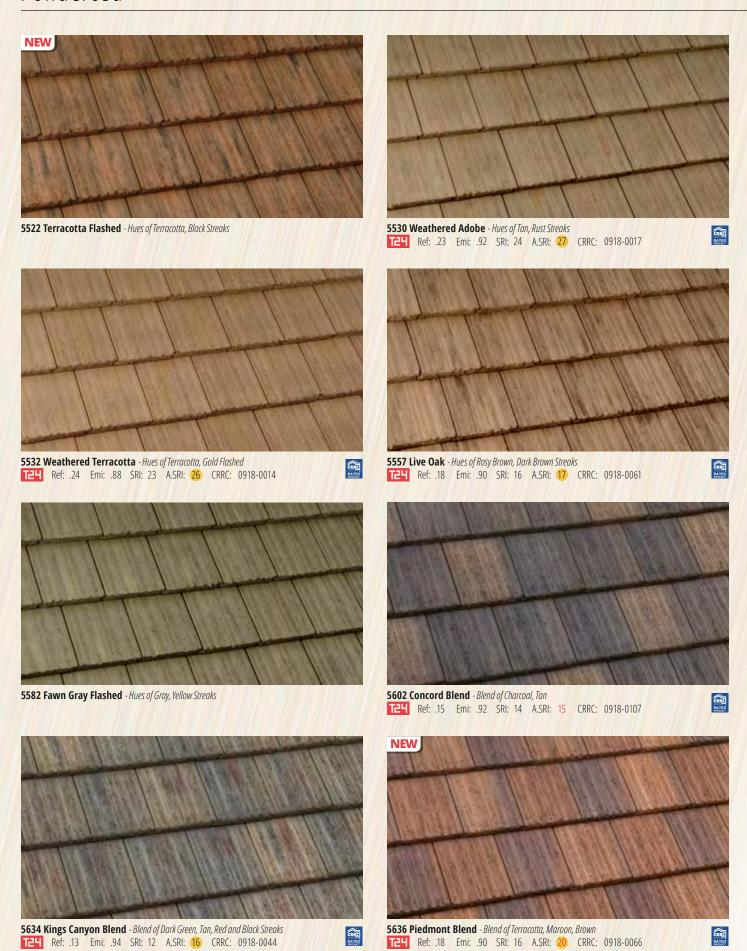
5504 New Cedar - Hues of Tan, Brown Streaks Ref: .15 Emi: .92 SRI: 9 A.SRI: 12 CRRC: 0918-0110

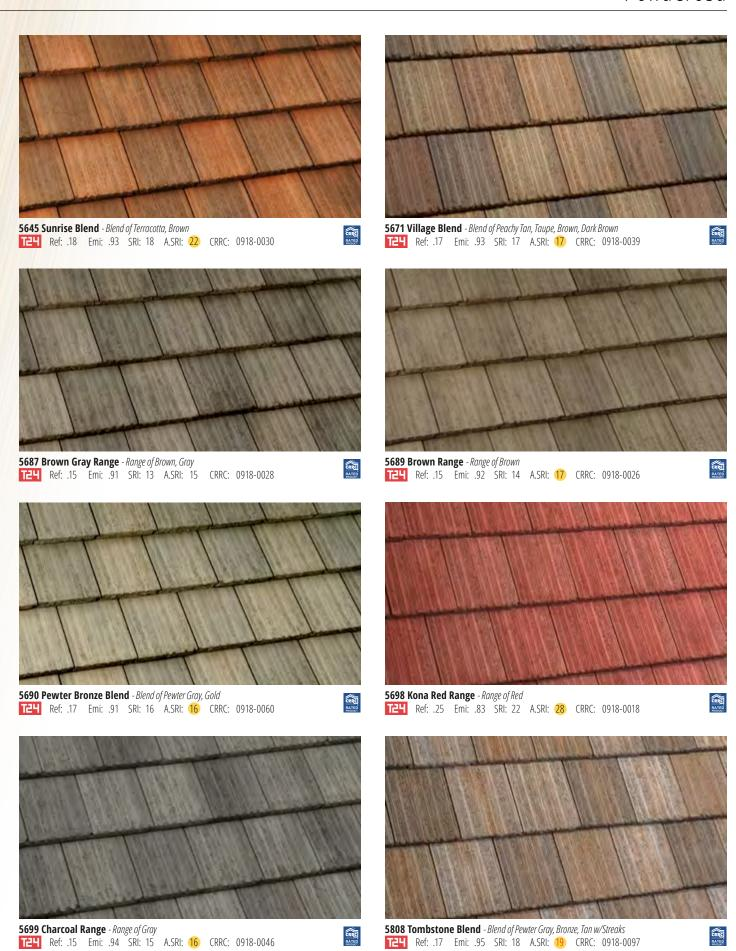


5511 Flintridge Gray - Hues of Natural Gray, Black Streaks Ref: .21 Emi: .93 SRI: 22 A.SRI: 20 CRRC: 0918-0003



22







5809 Lomita Range - *Range of Light Brown, Medium Brown, Maroon*Ref: .15 Emi: .95 SRI: .15 A.SRI: .17 CRRC: .0918-0093



5810 Avondale Blend - Hues of Brown, Gray, Natural Gray w/Streaks

TEH Ref: 1.3 Emi: .95 SRI: 13 A.SRI: 15 CRRC: 0918-0094





 SCP 8802 Nantucket Blend - Blend of Gray, Tan, Brown

 T24
 Ref: .14
 Emi: .88
 SRI: .10
 A.SRI: .15
 CRRC: .0918-0065



SCP 8803 Arlington Blend - Blend of Gray, Tan, Taupe, Dark BrownT244Ref: .13Emi: .89SRI: 10A.SRI: 15CRRC: 0918-0071





 SCP 8804 Hershey Blend - Blend of Reddish Brown, Taupe, Dark Brown

 T24
 Ref: .12
 Emi: .89
 SRI: 8
 A.SRI: 12
 CRRC: 0918-0078



 SCP 8805 Seattle Blend - Blend of Green, Taupe, Gray


 T24
 Ref: .15
 Emi: .94
 SRI: .15
 A.SRI: .15
 CRRC: .0918-0036



Staggered Installation

Installing flat tile with a staggered exposure is an easy way to give a home an "Old World" look. While staggered exposure tiles are a natural fit for architectural styles like English Cottage and French Country, this unique look can breathe new life into homes of many varied styles.





It is vitally important that the professional roofing contractor plans the entire roof layout prior to installing tiles, taking into consideration the weight and waste. Approximately half of the tiles on a staggered roof will have a shorter exposure than the other half. It will be essential to calculate the additional tiles required to create a unique staggered exposure roof prior to ordering product. Whether installing a staggered exposure tile roof with battens or without, it is imperative to make proper measurements when preparing the roof for installation. The first course at the eave will be installed normally with a standard exposure. The staggered exposure begins at the second course.

If battens are utilized, the staggered exposure is achieved by installing partial battens (no greater than 12" in length) immediately above the primary course battens beginning on the second course (as seen in upper inset illustration). The tiles with the shorter exposure will hang on the higher partial batten (see image). If a direct-to-deck application is utilized (no battens), a second set of chalk lines will be marked at each course, one line for the normal exposure and one for the staggered exposure tiles. This is based on a 1" stagger.

One more consideration is the water channel at the left side of the tile. The bottom of the water channel will be visible. Leaving this portion of the water channel exposed can detract from the desired look of the staggered roof, especially on steeper roof pitches where a majority of the face of each tile will be visible. If desired, exposed channel can be removed using a saw and/or tile nippers (as seen in lower inset illustration).

In the end, you can rest assured that flat tile with a staggered exposure will create an overall beautiful, unique look to your project.

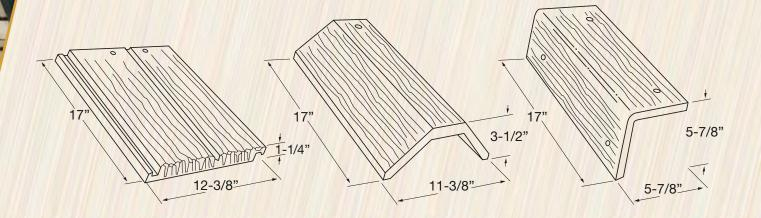
Please note that although aesthetically stunning, staggered installations are extremely complicated and may cause layout and waterproofing complications. Your Roofing Contractor is ultimately responsible for the planning and proper installation of the tile.



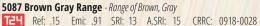
Double Eagle Ponderosa

PER 100 SQ FT **88.5** Tiles (3" headlap) **970** Pounds (approx.)

If you are seeking the aesthetics of hand split cedar shake, then Double Eagle Ponderosa is for you! This tile will create a dramatic, classic look that will enhance the appearance of any residential or commercial property while providing you with the durability, sustainability and beauty you desire.









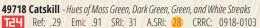
5099 Charcoal Range - *Range of Gray*| Ref: .15 | Emi: .94 | SRI: 15 | A.SRI: 16 | CRRC: 0918-0046













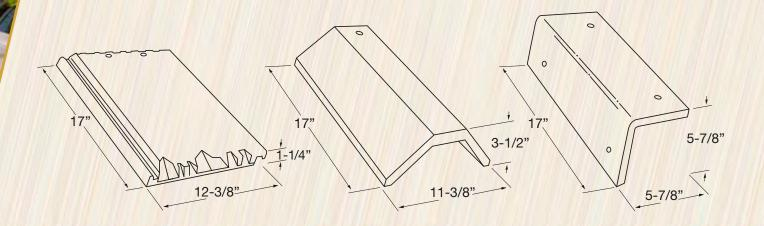
49581 Arcadia Canyon Brown - Hues of Dark Brown, Black Streaks

T24 Ref: 1.3 Emi: 9.4 SRI: 12 A.SRI: 16 CRRC: 0918-0043



PER 100 SQ FT **88.5** Tiles (3" headlap) **970** Pounds (approx.)

Tapered Slate tile features a beautiful smooth texture, beveled sides and an aggressive chamfered edge treatment that highlights the inherent beauty of traditional slate. Colors range from a variety of timeless earth tones, producing a natural blend of varying depths for a brilliant roof that you will be proud of.





49595 Dark Charcoal - Hues of Dark Charcoal, Black Streaks



49602 Concord Blend - *Blend of Charcoal, Tan* **T24** Ref: .15 Emi: .92 SRI: 14 A.SRI: 15 CRRC: 0918-0107





49634 Kings Canyon Blend - Blend of Dark Green, Tan, Red and Black Streaks
Ref: 13 Emi: .94 SRI: 12 A.SRI: 16 CRRC: .0918-0044





49655 Mount Dora Blend - Blend of Gray, White, Black Streaks

124 Ref: .17 Emi: .93 SRI: .17 A.SRI: .18 CRRC: .0918-0109







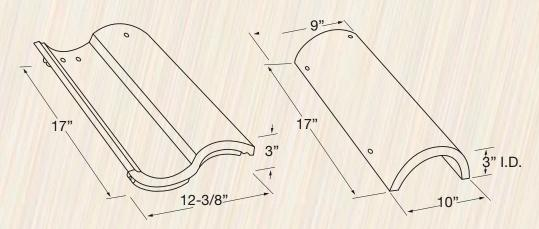
S-Profiles

Inspiration that will move you... Eagle's high and medium barrel shaped profiles exude rich colors, unmatched aesthetics and timeless elegance. Whether you are looking to emulate the authentic look of Spanish tile in the Old World or wish for a more contemporary style while mirroring the Mediterranean appearance found in the roofscapes of Italy, France and Greece; you can rest assured that your curb appeal will be the envy of everyone in your neighborhood.

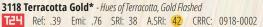


88.5 Tiles (3" headlap) **900** Pounds (approx.)

A high S-profile tile, our Capistrano is semi-cylindrical and is the most traditionally recognized of all tile profiles. While you may think a Capistrano tile roof is suitable for only Spanish or Italian architecture, it actually offers stunning good looks that work well with any style, as it pairs nicely with stucco, stone or brick siding. It is used widely on residential, commercial, military and institutional buildings throughout the United States.











3124 Hilo Sunset* - Hues of Burnt Orange, Brown Flashed



3125 Terracotta* - Hues of Terracotta Ref: .34 Emi: .87 SRI: 36 A.SRI: 33 CRRC: 0918-0084





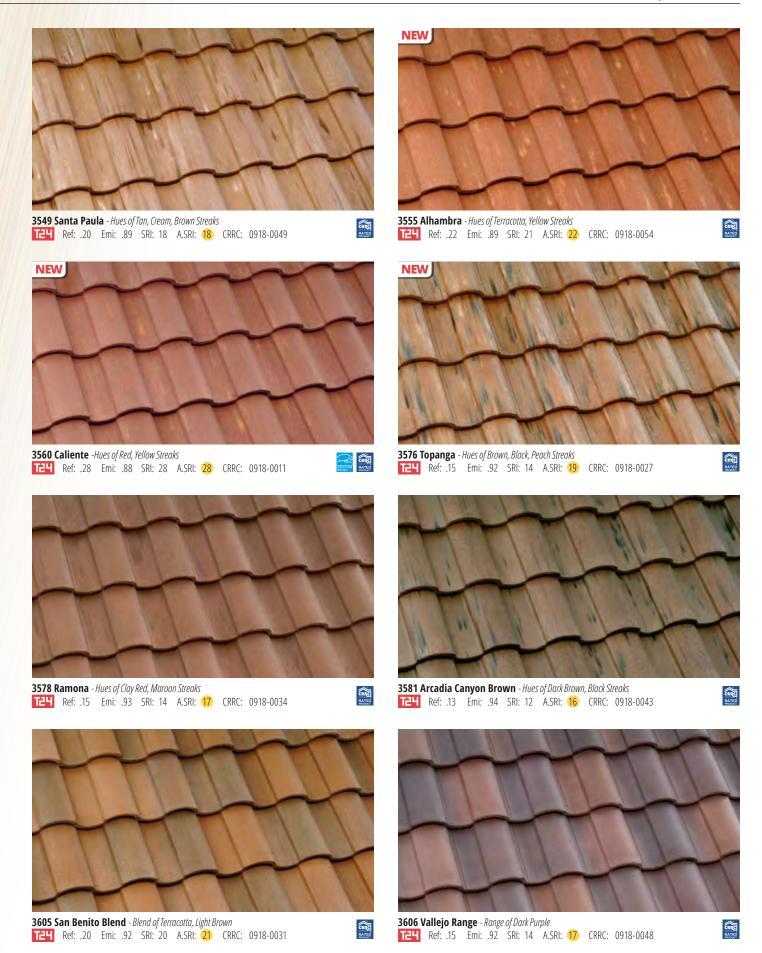
3258 Ridgecrest*-Hues of Tan, Cream Flashed TEH Ref: .51 Emi: .93 SRI: 61 A.SRI: 53 CRRC: 0918-0008

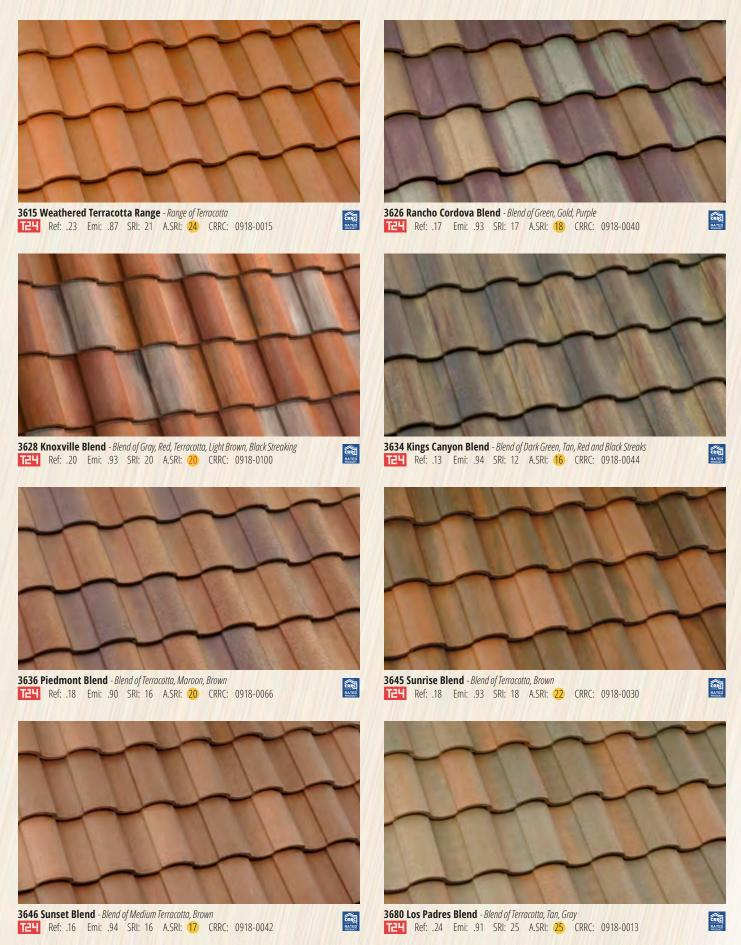




36











3687 Brown Gray Range - *Range of Brown, Gray*T24 Ref: .15 Emi: .91 SRI: 13 A.SRI: 15 CRRC: 0918-0028







 3689 Brown Range - Range of Brown

 T24
 Ref: .15
 Emi: .92
 SRI: 14
 A.SRI: .17
 CRRC: .0918-0026







A.SRI actual: #. A.SRI calculated: #. Yellow highlighted calculation indicates an A.SRI of 6 or greater. *Color bonded/slurry tiles not recommended in locales subject to repeated freeze-thaw cycles. Notice: To ensure your satisfaction with your tile choice, we request you obtain a current tile sample; or request addresses in your area from your local Design Center/Eagle Representative.

Capistrano



3697 Slate Range - Range of Charcoal

Ref: .15 Emi: .94 SRI: 15 A.SRI: 16 CRRC: 0918-0046



3698 Kona Red Range - *Range of Red*Ref: .25 Emi: .83 SRI: 22 A.SRI: 28 CRRC: 0918-0018





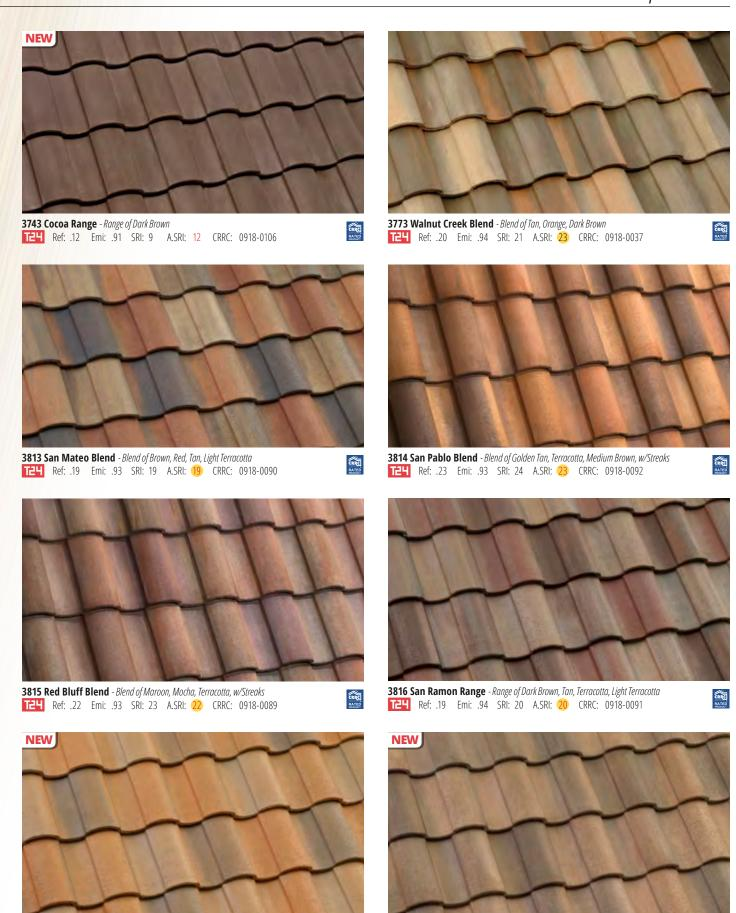
3702 Calabar Blend - Hues of Medium Brown, Rust Blend, Yellow StreaksT24Ref: .18Emi: .88SRI: 15A.SRI: 20CRRC: 0918-0063



3723 Adobe Blend - Blends of Maroon, Terracotta, Gray, Gold Ref: .17 Emi: .92 SRI: 16 A.SRI: 16 CRRC: 0918-0045








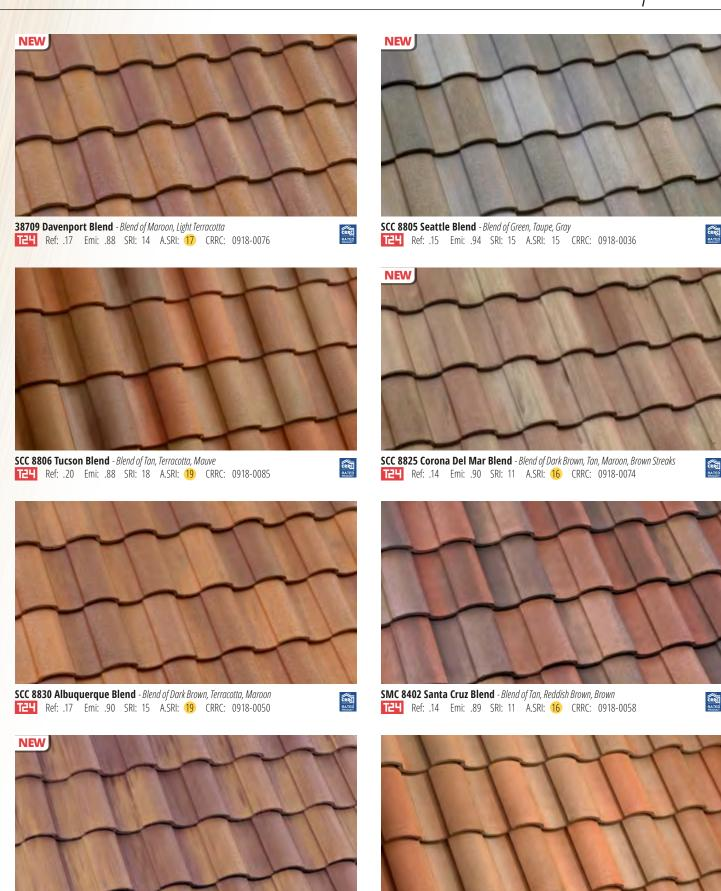
37646 Desert Clay Blend - Blend of Medium Terracotta, Light Brown

 T24
 Ref: .16
 Emi: .94
 SRI: 16
 A.SRI: 17
 CRRC: 0918-0042

3817 La Salle Blend - Blend of Bright Orange, Brown and Tan

Ref: .25 Emi: .91 SRI: 26 A.SRI: 24 CRRC: 0918-0104





SMC 8820 Santa Clara Blend - Blend of Red, Orange, Beige

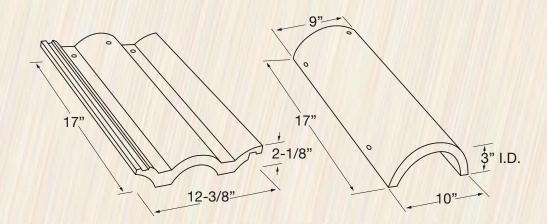
 T24
 Ref: .21
 Emi: .83
 SRI: 17
 A.SRI: 23
 CRRC: 0918-0021

SMC 8816 San Gabriel Blend - Blend of Golden Yellow, Maroon

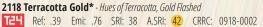
Ref: .15 Emi: .93 SRI: 14 A.SRI: 17 CRRC: 0918-0034



Malibu tile has gentle curves, which adds visual interest and striking effects, easily complementing modern architectural designs and large buildings. It's particularly effective on distinctive homes, apartments, hotels, places of worship and commercial structures. It's the best of both worlds, where Mediterranean meets Contemporary.









2124 Hilo Sunset* - Hues of Burnt Orange, Brown Flashed



2209 Arrowhead Gray* - Hues of Gray, Smoke Gray Flashed



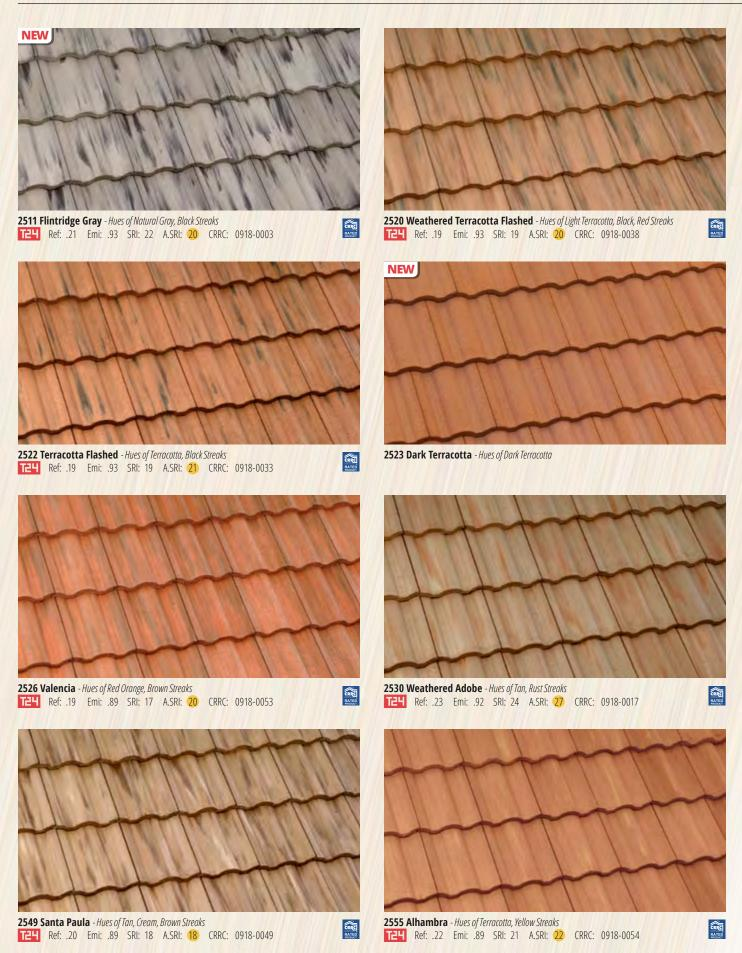
2258 Ridgecrest* - Hues of Tan, Cream Flashed TEH Ref: .51 Emi: .93 SRI: 61 A.SRI: 53 CRRC: 0918-0008

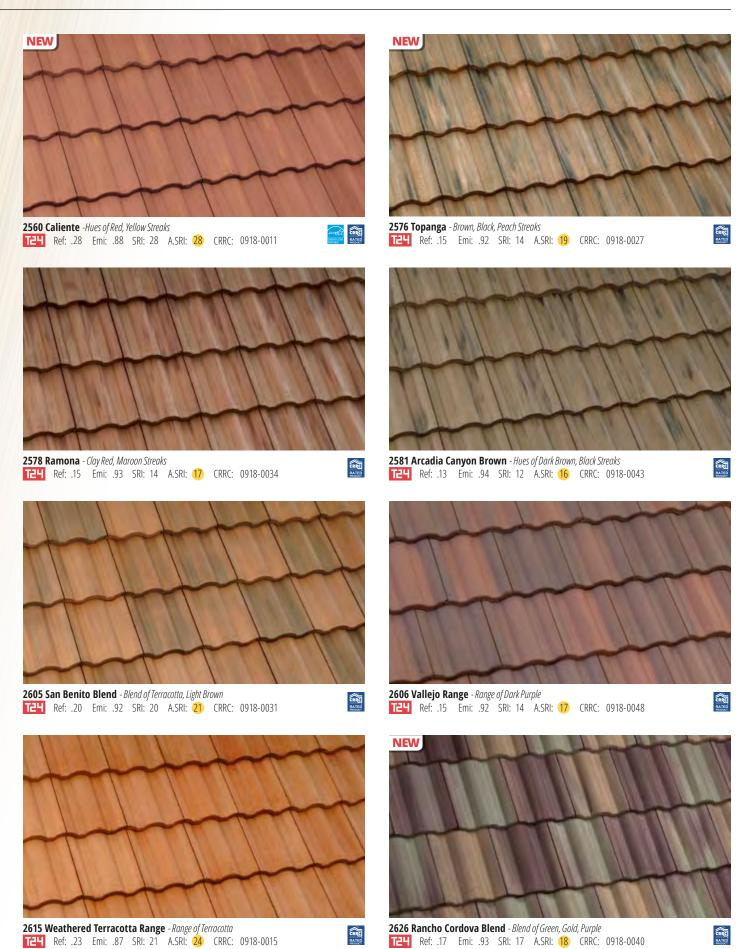




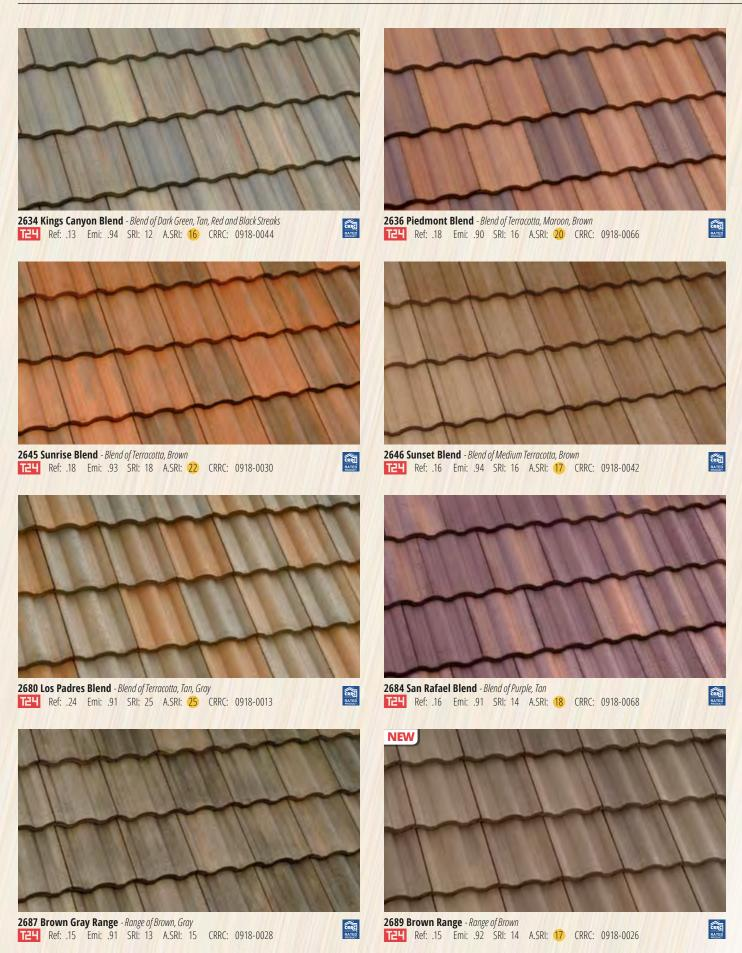
LEED†


46





48

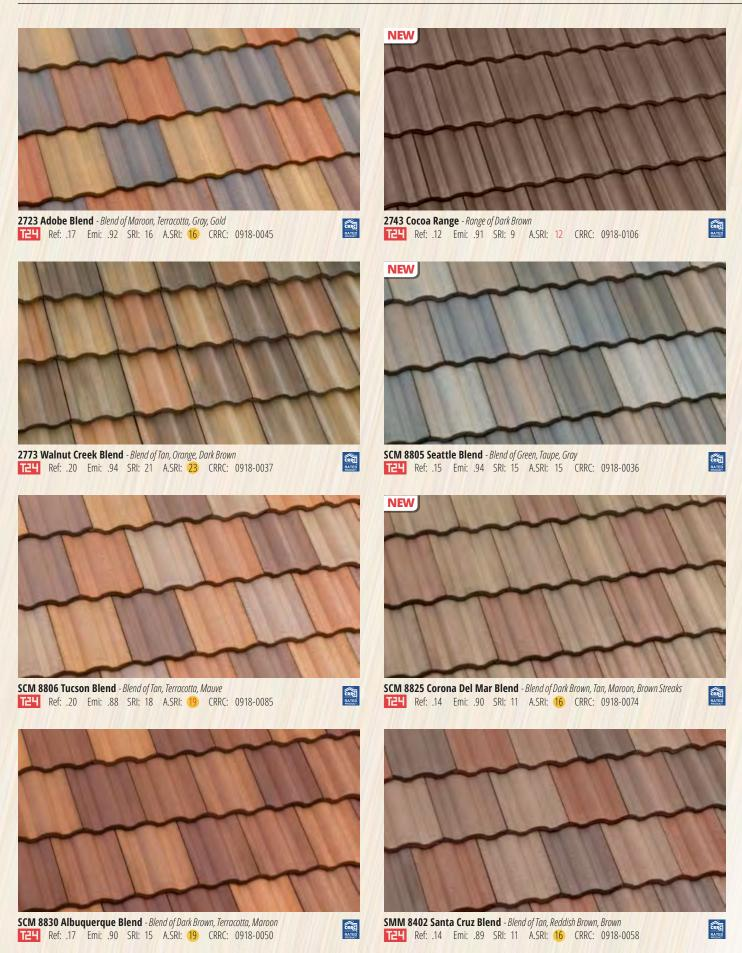






A.SRI actual: #. A.SRI calculated: #. Yellow highlighted calculation indicates an A.SRI of 6 or greater. *Color bonded/slurry tiles not recommended in locales subject to repeated freeze-thaw cycles. Notice: To ensure your satisfaction with your tile choice, we request you obtain a current tile sample; or request addresses in your area from your local Design Center/Eagle Representative.

50













Signature Blends of Blends

Lush Blends + Personal Style = Stunning Color Combinations
A refined twist to playing with color, our Signature Blends of Blends line
emulates the classic look of real clay tiles with natural blends that allow
greater flexibility in creating the most traditional to the most contemporary
of roof designs. Use our virtually limitless color palette to create a distinct
blend for your residential or commercial project. A handcrafted work of art,
we encourage you to go ahead and explore the possibilities.

Inspiration That Commands Attention

Oakey browns, warm coppers, rusty golds, charcoal hues, plum undertones...

This is just a snippet of the color options you have at your disposal to create your own custom Signature Blends of Blends. Your sense of style will shine through with captivating color blends that will make your roof and your home uniquely yours.

Achieving the Signature Blends of Blends Appearance

The blends featured are a small sampling of the vast color possibilities available. Note some colors may not be available in your area. To create your own Signature Blends of Blends look, we encourage you to contact your local Eagle Account Representative who can assist you in this process. Signature Blends of Blends do not come pre-packaged or blended in the pallet and are to be purchased individually. Eagle Roofing Products recommends that you discuss the design effect and percentage of each color with your Roofer, prior to installation, to ensure that you achieve the desired look and that no hot spots (patches of color that undo the blended effect) are created. Your Roofing Contractor is responsible for blending the colors during the loading of and installation of the tiles in order to create the Signature Blends of Blends design, ensuring that the placement of the tile is completed in an aesthetically pleasing manner.









SCC 8830 Albuquerque Blend - Blend of Dark Brown, Terracotta, Maroon

SMC 8820 Santa Clara - Blend of Red, Orange, Beige



SCC 8830 Albuquerque Blend SMC 8402 Santa Cruz





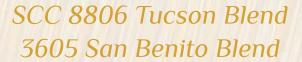
SCC 8830 Albuquerque Blend - Blend of Dark Brown, Terracotta, Maroon

SMC 8402 Santa Cruz - Blend of Tan, Reddish Brown, Brown



Signature Blends of Blends







SCC 8806 Tucson Blend - Blend of Tan, Terracotta, Mauve

3605 San Benito Blend - Blend of Terracotta, Light Brown



SCC 8806 Tucson Blend 3636 Piedmont Blend





See 8000 Tueson Biena - Diena of Tan, Terracolla, Maave

3636 Piedmont Blend - Blend of Terracotta, Maroon, Brown







37646 Desert Clay Blend - Blend of Medium Terracotta, Light Brown


3814 San Pablo Blend - Blend of Golden Tan, Terracotta, Medium Brown, W/Streaks



37646 Desert Clay Blend 3814 San Pablo Blend

37646 Desert Clay Blend 3645 Sunrise Blend





37646 Desert Clay Blend - Blend of Medium Terracotta, Light Brown

3645 Sunrise Blend - Blend of Terracotta, Brown



Signature Blends of Blends



47646 Desert Clay Blend 4814 San Pablo Blend



47646 Desert Clay Blend - Blend of Medium Terracotta, Light Brown

4814 San Pablo Blend - Blend of Golden Tan, Terracotta, Medium Brown, W/Streaks



SCB 8806 Tucson Blend 4636 Piedmont Blend





SCB 8806 Tucson Blend - Blend of Tan, Terracotta, Mauve

4636 Piedmont Blend - Blend of Terracotta, Maroon, Brown







47646 Desert Clay Blend - Blend of Medium Terracotta, Light Brown

4645 Sunrise Blend - Blend of Terracotta, Brown



47646 Desert Clay Blend 4645 Sunrise Blend

4634 Kings Canyon Blend 4690 Pewter Bronze Blend





4634 Kings Canyon Blend - Blend of Dark Green, Tan, Red and Black Streaks

4690 Pewter Bronze Blend - Blend of Pewter Gray, Gold







Boosted Capistrano Accessories

Seeking the genuine look of old Spanish tile without the premium cost of a clay roof? Realize your vision with Eagle's Boosted Capistrano. Your home will dazzle with rustic touches of Old World charm that bring the genuine look of natural clay to life. All this with the peace of mind that your concrete tile roof is designed to last the life of your structure, while adding undeniable character to your exterior space.

Boosted Capistrano Accessories

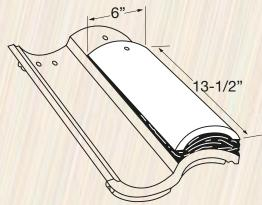
It's easy to create the beauty of an authentic mortar-boosted clay roof with our Boosted Capistrano accessory pieces. Available in a wide range of colors, these pieces were designed to complement your Capistrano tile. For best results, mix your Boosted color and base color as this will add to the authenticity of your roof.

Considerations:

- Choose a Boosted accessory piece to go with your base tile. For color options, please contact an Eagle Account Representative.
- Decide on the look that you want. Prefer a neater treatment? Want a more authentic look?
- Decide how much boost you would like.

No matter what type of Boosted application you choose, your new Eagle Boosted Capistrano roof will be sure to impress.

% used on roof	Approx. installed weight field tile per 100 sq ft	
10% Application	990	Each Boosted
20% Application	1080	piece weighs approximately
30% Application	1170	4.8 lbs.





Close-Up of Boosted Eave







About Title 24

California's Title 24 energy standards address the energy efficiency of new construction of, and additions and alterations to, homes and commercial buildings. Since buildings are one of the major contributors to electricity demand, the goal of Title 24 is to reduce energy consumption in California for its energy future.

Creating a Greener California

2013 California Title 24, Part 6 Requirements — Understanding How It Affects You

Effective July 1, 2014, the Title 24 Roofing Code establishes new requirements to promote the installation of "Cool Roofs" in Low Rise Residential Steep Slope Construction. Cool Roofs are roofs consisting of materials that reflect the sun's energy from the roof surface, as well as have high emissivity, allowing them to emit infrared energy. Thus, significantly reducing energy costs and urban heat islands.

Eagle Roofing Products is committed to adhering to the California Energy Commission's energy standards by providing our Customers with Cool Roof concrete tile solutions that not only meet the new requirements, but deliver the beauty, durability and value that you've come to expect.

How does Title 24 Impact You?

• Builders: All new permits and buildings must comply

Architects: Must plan for the new energy efficiency requirements

Roofers: Can differentiate by knowing the new code

New Construction

Performance Model—With the Performance model, any product can be used. Using the California Energy Commission's approved software to demonstrate compliance for the entire building is the preferred path.

- Even if SR, TE or SRI are below the requirements
- As long as the total energy budget is met
- Uses trade-offs within the calculator (i.e: higher efficiency windows, HVAC, etc.)

Prescriptive Compliance—Compliance measures vary with climate zones. No trade-offs allowed.

Re-Roof and Alterations

The Prescriptive Method for additions/alterations, reroof Climate Zones 10-15 are SR 20, TE 75, or SRI of 16, alternate compliances listed below:

- · Re-roof alterations are less than 50% of the existing roof
- · Home addition has less than 300 square feet of roofing
- Minimum R38 attic insulation is used
- Greater than R4 above deck insulation Climate Zones 10-15 only
- There is no duct work in attic or existing ducts are insulated and sealed (see governing codes for your city)
- High profile tile is used (rise to width ratio of 1:5 when installed)
- · Elevated battens are used
- · Radiant barrier plywood

Requirements vary by zone, depending on the building and the climate method. [See map on opposite page]
To see which climate zone your project is in and the requirements associated with your building structure, visit the CEC's website:
www.energy.ca.gov/maps/renewable/building_climate_zones.html

Look for our indicator on the product pages to see which ones qualify for Title 24.








Eagle Roofing Products

Whether you are building a new home or re-roofing your existing one, your home deserves the best roof possible. When you choose Eagle concrete tile, you'll get a roof that is aesthetically stunning, durable and sustainable.





Founded over 25 years ago by Robert Burlingame, Eagle began operations in the fall of 1989 with one high-pressure concrete tile extrusion machine. Today, Eagle's Rialto, California facility is the largest in North America. In addition to Rialto, we operate facilities in Phoenix, Arizona as well as Stockton, California and Sumterville, Florida meeting the demand for concrete roof tile across the United States and Canada.



Our expertise, coupled with our extensive array of profiles and colors, enables us to provide our customers with high quality concrete roofing products that are beautiful, long-lasting and environmentally friendly.

Eagle's long experience in the roof tile industry and dedication to prompt personal response to its customers' needs have resulted in a well-deserved reputation for quality and service— a reputation that is unmatched.

Eagle is customer service.

Unsurpassed Beauty, Strength and Longevity

When you choose a concrete tile roof from Eagle Roofing Products, you are choosing years of protection and peace of mind. Our tile is tested to the highest standards of the industry. A properly installed Eagle Tile Roof will withstand the elements through rain, snow, high wind and scorching heat – outperforming all other roofing products, while remaining aesthetically stunning.



Fire Tested - Eagle Roof Tile is a Class A roof covering that will protect your home and personal property.



High Wind Tested -

Installed correctly, Eagle Roof Tile can survive the strongest storms and harshest weather. Eagle tile is tested and approved

for use in the Miami Dade high velocity hurricane zone, withstanding sustained winds of up to 180mph.



Hail/Impact Tested* – Concrete roof tile stands up to hail, as well as or better than, any other roofing product. Some insurance companies offer discounted

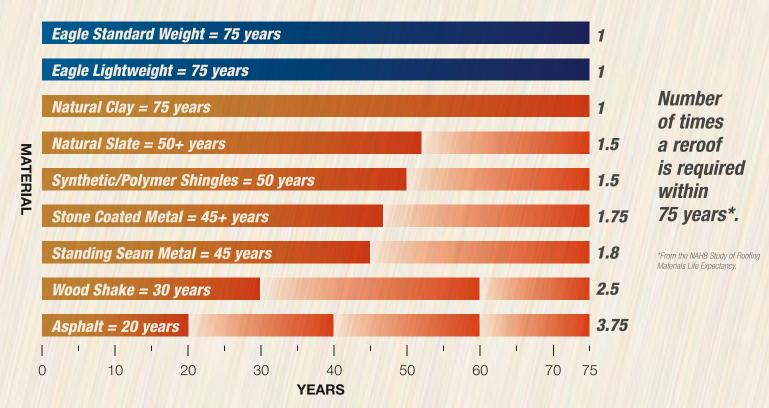
premiums for houses with tile roofs because of its impact resistance. *Arizona and Florida manufactured tiles only.



*Freeze Thaw Protection –

Eagle Roof Tile passes Freeze-Thaw requirements. *Excludes color bonded/slurry tiles.

Roofing material lifespan over 75 years.*



Tile Roofing Is Simply The Superior Choice

New Construction · Reroof · Residential · Commercial



Tile. Sustainable, aesthetically superior protection.



Asphalt Shingle. Temporary, basic roof covering.

HOW DOES TILE COMPARE TO ASPHALT SHINGLES?

- Real tile roofs are no longer only "round and red".

 Tile roofs are available in a variety of profiles and colors.
- Tile roofs are produced from ALL natural products concrete or clay.
 - Tile roofs are not plastic, resin, rubber or metal.
 - Tile roofs do not warp, rust or bend.
- Tile roofs are heavier than asphalt shingles.
 Weight equates to longevity, thermal superiority, weather, impact resistance and much more.
- Tile roofs invite extreme weather conditions, while asphalt shingle manufacturers base their sales projections on how many of their roofs will need replacing every year.
 - Tile can withstand sustained winds of up to 180mph*
 - Class A Roof Covering
 - Freeze-Thaw (Excludes color bonded/slurry tiles)

- · Asphalt shingles are not distinctive.
- Asphalt shingles are not environmentally friendly, as they are a petroleum based product and fill landfills.
- Asphalt shingles do not perform well in hail storms. Roofers swarm neighborhoods subjected to the slightest hail storm.
- Synthetics and plastic products lack a proven track record as a long-lasting and durable roofing product.
- Asphalt shingles are easily damaged by high winds, especially after they age, dry out, lose granules and crack.
- Shingles are not resistant to extreme temperature variations, lending to cracking and loss of color, as they are dependent on granules that are temporarily adhered to the shingle.



Manufacturing Facilities Servicing

Every customer is different. Every project is different. We understand.

Whether you are an Architect, Builder, Designer, Distributor, Roofer or Homeowner, with four manufacturing plants servicing the United States and Canada, our customers can rest assured that we have the right products to meet their needs. Quality products and customer relationships are the core of our business. That's what inspires us to be your company of choice. That's what makes us different.



the United States and Canada







Committed to your Trust and Satisfaction

Approvals

ICC-ES-ESR #1900 IAMPO ER #1900

Specifying Eagle

Every effort has been made to provide you with the tools you need to specify Eagle on your next residential or commercial project. You can find these tools on our website at www.eagleroofing.com under the main tab Resources – Design Professionals.

Installation

Eagle recommends that you find a licensed and insured Roofer for all of your roofing needs. Detailed installation recommendations can be found in the *Concrete and Clay Roof Tile Installation Manual (July 2015)* published by the Tile Roofing Institute & Western States Roofing Contractor Association. For further information, please visit: www.tileroofing.org

Blended Tile

Blended tile provides added value and beauty to any architectural structure. However, it requires careful placement by your Roofing Contractor, who is responsible for ensuring that the placement of the tile is completed in an aesthetically pleasing manner. Eagle Roofing Products recommends that you discuss this design effect with your Roofer, prior to installation, to ensure that no hot spots (patches of color that undo the blended effect) are created.

Warranty

As the largest USA Owned, USA Made concrete roof tile manufacturer, Eagle Roofing Products proudly stands behind its products with a Lifetime Transferable Limited Product Warranty. We recommend that all customers read our warranty for details and conditions, which can be found at www.eagleroofing.com.

Disclaimer

Eagle Roofing Products concrete roof tile is made from natural materials and color variations are to be expected. Every effort has been made to ensure the colors in this brochure are as close to the actual roof tile; however, photographic and printing techniques can alter the printed colors shown, varying it from actual tile colors. In addition, colors are subject to change, as slight variations in color or flashing may occur during manufacturing. To ensure your satisfaction with the tile you chose from this brochure, we strongly recommend that you obtain a free tile sample from your Roofing Contractor, an Eagle Design Center or an Eagle Account Representative before placing your order.

Visit an Eagle Design Center

A beautiful roof is one of the most important architectural elements of a home or building. So why not visit an Eagle Design Center, where you can see our huge selection of colors, textures, styles and products? Whether you need tile samples, design consultation, technical specifications, installation guides or more, our knowledgeable professionals are here to support you every step of the way.





Call Today to Schedule Your Free Consultation!

California Design Centers

Southern California

Irvine

17875 Sky Park Circle, Suite F Irvine, CA 92614 Phone: 949-553-8333

Rialto

2352 N. Locust Avenue, Gate 2 Rialto, CA 92377 Phone: 800-400-3245

Northern California

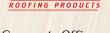
Granite Bay

7095 Douglas Blvd., Ste. K Granite Bay, CA 95746 Phone: 916-789-4555

Stockton

4555 South McKinley Avenue Stockton, CA 95206 Phone: 209-932-2700





Corporate Offices

3546 N. Riverside Ave. Rialto, CA 92377 Phone: 909-822-6000

www.eagleroofing.com

Connect with us!





























